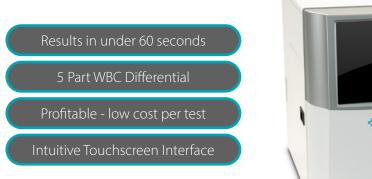


True 5-part: laser + impedance + colorimetric hematology

Three discrete measurement channels combine to provide an accurate Complete Blood Count with true 5-part differential. In only 60 seconds get results you can trust with laser flow cytometry, impedance counts and colorimetric detection technologies. This allows the EHT5 to detect not only white blood cell volume, but cellular complexity and granularity as well. While accurate and fast, the Element HT5 remains very simple to use with a large color touch screen, intuitive navigation, simplified data entry and easy reagent management. Fast enough for the busiest clinics and cost effective for all.







Combined Technologies

Counting Channels	Technology	Parameters
Diff Channel	Flow Cytometry	LYM, MON, NEU, EOS
2 RBC/PLT Channel	Impedance	RBC/PLT
3 Baso/HGB Channel	Colorimetry	BAS, WBC, HGB



Features:

Consolidated Results and Reporting

Combine results using the Heskaview Integrated Software program or transmit to your PMS. Rapidly retrieve patient worklist with bi-directional communication.

HT5

Multiple Species Availability

Dog, Cat, Horse, Cow, Ferret, Goat, Llama, Monkey, Mouse, Giant Panda, Red Panda, Pig, Rabbit, Rat and Sheep.

Easy Reagent Management

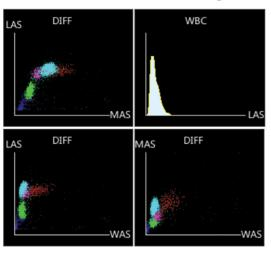
Refill reagents with ease using barcode scanner and on-board menu functions. Internal reagent storage saves space and reduces clutter.

Intuitive Navigation

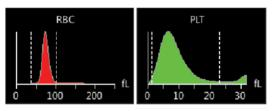
Simplifed data entry and patient test review with numeric results, histograms and scatter plots.



WBC Scatter Plots & Histograms



RBC /PLT Histograms



M HESKA

20 Test Parameters White Blood Cell Red Blood Cell Total White Blood Cell (WBC) Total Red Blood Cell (RBC) Neutrophil Number (NEU#) Hemoglobin (HGB)

Lymphocyte Number (LYM#)	Hematocrit (HCT)	
Monocyte Number (MON#)	Mean Cell Volume (MCV)	
Eosinophil Number (EOS#)	Mean Cell Hemoglobin (MCH)	
Basophil Number (BAS#)	Mean Cell Hemoglobin Conc. (MCHC)	
Neutrophil Percent (NEU%)	Red Blood Cell Distribution (RDW-CV)	
Lymphocyte Percent (LYM%)		
Monocyte Percent (MON%)	Platelet	
Eosinophil Percent (EOS%)	Total Platelet (PLT)	
Basophil Percent (BAS%)	Mean Platelet Volume (MPV)	

Results and Reporting

Easy to Use:

•Web-style links for simple navigation.

Simple Data Management:

• Rapidly retrieve trending data from patient record. **Efficient:**

- •Assign, unassign or delete multiple items at once.
- •Species-specific reference ranges and color-coded flags make it easy to quickly evaluate patient data.

www.heska.com 800.464.3752

©2021 Heska Corporation. All Rights Reserved. Specifications and appearance may be changed without notice. HESKA, Element HT5 and HeskaView Integrated Software are registered trademarks of Heska Corporation. US19LT0101_002